






## WELCOME CROESO



St Joseph's RC High School Ysgol Uwchradd Gatholig Joseff Sant





If you would like to view this document online, then please scan the the QR Code on the left with your smart device. Or go to our school website, and click in the Academic Section under Transition

www.sjhs.org.uk/transition

# Whichever school or part of the world you are joining us from we are looking forward to meeting you, but first you might have some questions...

1	Welcome to St Joseph's RC High School 05
2	Who are we 06
3	School life and Wellbeing 10
4	Rules and Regulations 20
5	What you will need before starting in September 23
6	School work, homework and reports 30
7	Travel 32
8	Hints & Tips, Questions and Answers 34
9	School Library 40
10	Subject information 42
11	Fun zone for new students 54

## Transition...changing from one environment to another



#### A letter to year 6 from Lois Williams, 7J

**Hello Year 6!** In September you will be coming up to Year 7 and joining us in St Joseph's, me and the rest of the Transition Team are so excited to welcome you into our school community.

What are you most excited about? I am going to tell you some of the things that I was really excited about... One thing was the Library, because I love to read. Here the library has many genres of books to offer such as, horror, mystery, sci-fi (science-fiction) and my personal favourite history or historical fiction. What is your favourite kind of book to read? The library also has many seasonal books too.

I was also VERY excited to find out my new form class on the Transition Evening. Myself and the rest of the Transition Team will be joining you this year at yours, and I can't wait to meet all of you.

Yes, I was excited about quite a few things, but I was also nervous about certian aspects of the transition from primary school to high school. I was really nervous about being late for lessons because punctuality is important to me. I was also nervous about big crowds because I came form a small school and I thought I might get hurt in a crush. BUT, since then I have gotten

used to the school environment. Lastly, I was worried that I would be put into a form where I didn't know anyone. If you are worried about this too, don't...you will definitely make lots of new friends, I did.

Now, there are SO many things I enjoy about school. I really enjoy the delicious food from the canteen - I also love the library (I mentioned this before!).

Some subjects I love include History, very interesting and I have learnt much from it; English, the books we read are thrilling and filled with action; Science teaches you so much about you and your body; RE is very religious and you learn all about the Catholic faith and you get to go to Chapel; Art is sooo fun, you get to use loads of materials to make your artwork bright and colourful; and lastly Technology, there are three types, wood tech, digital tech and food tech (my favourite), they are all lots of fun.

As you can see, St Joseph's is a brilliant school with positive pupils, supportive staff and the most caring community. Can't wait to see you in September.

Lois

# WELCOME



Dear Parent/Carer,

It gives me great pleasure to welcome you to our transition brochure for 2023/24.

Choosing a secondary school is a key decision for any family. The experience that children have at this stage of their education will play a big part in shaping their future. We take this responsibility very seriously and work tirelessly to ensure that our students leave school with the best possible opportunities to succeed.

Children only have one chance in education and it is the job of everyone at St Joseph's RC High School to ensure that it is the best it can possibly be. We are a vibrant, busy and happy school with a sustained record of high quality outcomes and a strong pastoral system.

We recognise that in order for potential to be realised, a strong partnership between student, school and home must be in place. Mutual respect, a readiness to learn and high expectations must be shared by everyone so that an environment is created in which every child may feel secure and be encouraged to flourish and go beyond their best.

We hope you find this brochure useful in supporting the transition process and in my capacity as Headteacher of St Joseph's RC High School in September I look forward to sharing with you the exciting journey your child is just beginning

Mrs J Jarrett, Headteacher



It is our great pleasure to welcome you to St Joseph's RC High School. The transition from primary school to secondary school may seem like a massive step, but it represents the beginning of an exciting new chapter for us all. You will have so many questions for us and we are delighted to be able to begin sharing information with you about what school will be like as we begin our journey together. Your form tutors and I are looking forward to working together with you in the years ahead and celebrating your successes as you progress through the school. Every one of you will bring something special that will enrich our school community further and we look forward to getting to know you all.

Here at St Joseph's RC High School, we work hard to ensure our community is a happy one and that our school is welcoming and a safe place to learn. We are guided by the gospel values in all we do. We pride ourselves on the excellent academic opportunities we strive to offer each and every one of you, as well as the pastoral care that is so important to your social and emotional development at this stage of your life. As a student in Year 7, you have to learn to take more responsibility for yourself and for your homework, behaviour and appearance than you might be used to. We believe that excellent learning is underpinned by excellent behaviour and high personal standards.

This is such an exciting time in your school career and you will be provided with many opportunities to flourish as you learn and grow. The years ahead will be some of your most memorable. We are privileged to be part of this stage of your life and we are looking forward to sharing the journey with you.

Mrs G Burgoyne-Hyden, Acting Head of Year 7

#### Who are we?



#### The structure of the school

There are lots of adults in a large comprehensive school and not all of them will teach you. Some teachers have special jobs to do for the school as well as teaching classes. There will be some teachers who look after year groups and some who plan the subject lessons or write the timetable. Somebody will be there to look after pupils who are worried or sick. There will be secretaries to do the letters and typing and people who cook and clean and look after the building and the grounds.

Each school has a STRUCTURE with the Headteacher responsible for the whole school and other teachers sharing out all the different jobs...



Mrs Jackie Jarrett Head Teacher



Mrs J Morgan Deputy Head Teacher



Mrs G Burgoyne-Hyden Acting Head of Year 7



Mr J Ryan Assistant Head Teacher



Mr T Nunn Assistant Head Teacher



Mrs R Hanford Assistant Head Teacher



Mr T Seghiri Assistant Head Teacher



Mr M Rowland Business Manager



Miss K Read Head of Year 8



Mrs Y Richards Head of Year 9



Mr S Wood Head of Year 10



Mrs S Webster Head of Year 11



Mrs K Burke Head of RE



Miss A Watts Head of English



Mrs E Chamberlain Head of Maths



Miss R Wilcox Skills



Mrs C Williams Head of Science



Mrs R Davies Head of Welsh



Mr A Doughton Head of History



Mrs C Clements Head of MFL



Mrs N Walsh Head of Geography



Miss S Morris Head of Art



Mr R Driscoll Head of Computer Science



Mrs J Davies Head of Technology



Mr C Testa Head of Drama



Miss B Doyle Head of Music



Mrs B Geeves Head of PE



Mrs V Hill Head of Business and Criminology



Mrs L Winterflood Head of Sociology



Miss D Jones Head of Inclusion

"Hello future Year 7. I know it will be hard getting around school when you don't know where to go. I also know it may be scary because of the older pupils, they can look mean! No worries, I have been in your place, the older kids aren't really mean, so just ask someone the way and they will help you."

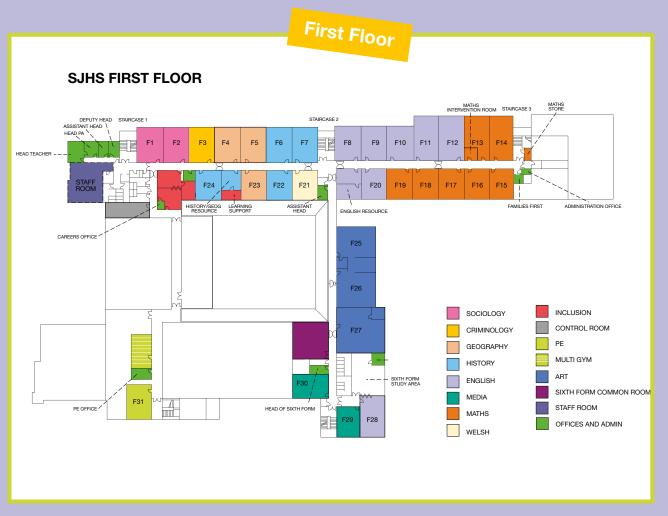
"Here's an idea to help. The ground floor is G, the first floor is F and second floor (top) is S. The ground floor you will find RE, Music, Science and the toilets; F floor is Art, History, Geography, Maths and English; and S floor is Business, Languages and Welsh"

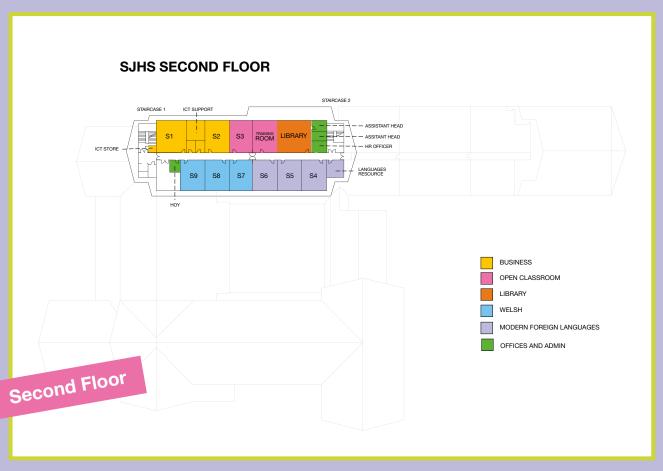
Ariana Chavarria, 7P

## **Ground Floor**









School Life 2023 - 2024

#### Attendance

The Stronge on's Missing school means missing out.

Missing school can seriously effect your academic progress.

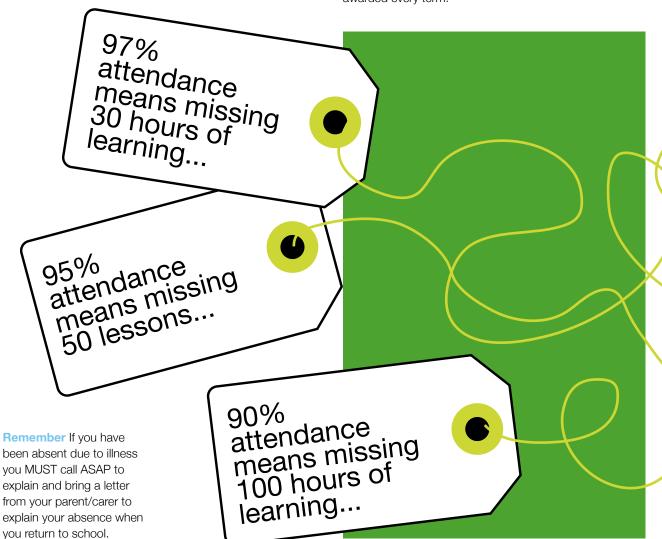
At St Joseph's RC High School we believe that it is very important to attend school EVERY day unless you are ill.

Each day you are absent means that you have missed five lessons. Teachers do help pupils to catch up when they have been ill, but if you miss too many days there is a danger that you will fall behind with your work.

It is so important that you attend school every day, also that you arrive in school on time. There is a clear and well evidenced link between good school attendance and achieving good results. If you miss school you may fall behind in work which may affect your future prospects.

Good school attendance also shows that you are reliable, you are more likely to achieve and will play a positive role in your community.

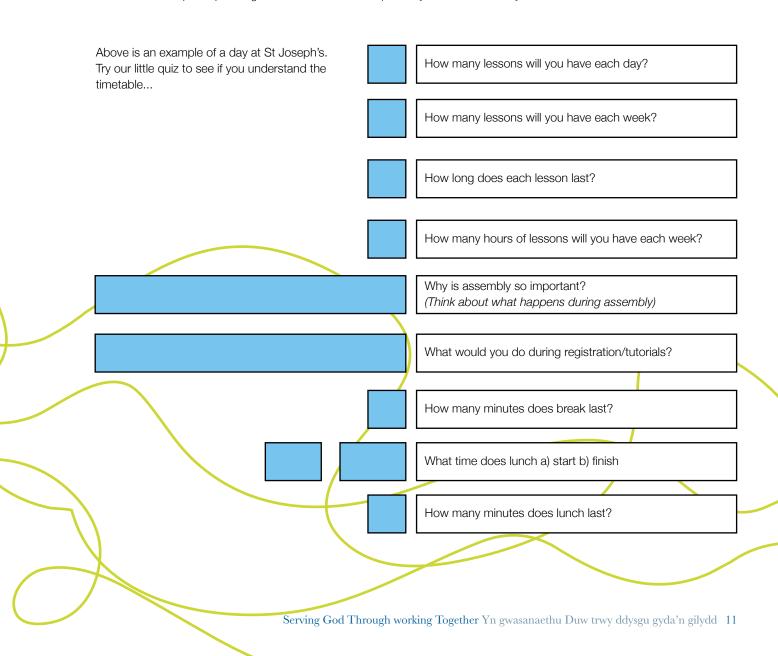
We celebrate good attendance with certificates which are awarded every term.



## A school day at St Joseph's...

Day		Period 1	Period 2		Period 3	Period 4			Period 5
	Registration 08.50 - 09.00	9.00-10.00	10.00-11.00	.20	11.20-12.20	12.20-13.20	0	w	14.20-15.20
Monday				- 11.2			- 14.00	Tutorials 14.20	
Tuesday				11.00			13.20		
Wednesday				Break 1			Lunch -	Assembly / 14.00 -	
Thursday				Ш			j	∢	
Friday									

This timetable will operate providing there are no restrictions imposed by the Welsh Assembly Government due to COVID.



#### School Meals

The School has excellent on-site catering facilities whereby pupils can purchase breakfast before school (8.30am-8.50am\*)

#### During mid-morning break:

Break: 11am-11.20am

#### During lunch break:

Lunch: 13.20pm-13.55pm

An "Appetite for Life" compliant healthy eating menu is prepared and offered during term time by our catering partners Chartwells.

Every student is set up with an individual account. Money can be added to your child's account on-line via Schoolcomms (our on-line payment system). We do not accept cash payments.

Access to your child's account is via a biometric system (fingerprint recognition). A letter will be sent to all parents/carers seeking agreement to participate and at the beginning of the academic year, the school will organise for an account to be set via finger print recognition. Gel pads are located at till points and recognize a child's unique finger print and calls up their unique account, these are cleaned by Chartwell's staff on a regular basis.

# keep it healthy... keep it nutritious... keep it interesting...

Alternatively, you can visit the website www.schoolgateway.com and click on 'new user'. You will receive a text message with a PIN number to log into School Gateway. If you experience any trouble when logging in, please contact the school on 01633 653112 and we will update your details on SIMS. Details on downloading the app are also available via our school website.

Please note that the on-line payment option is also available for trips. The School will notify relevant parents/carers by text or email when school trips (including on-line consent for your child to take part in trips), are available for payment on Schoolcomms.

Please note that we are a healthy eating school and take food and fitness seriously. This is why we do not sell certain foods or drinks, such as chocolate, fizzy and energy drinks, fast food, crisps etc. We would ask parents who send their children to school with a packed lunch to be cognisant of our healthy eating aims. The canteen contains a facility for pupils to top up their water bottles during mid-morning break and lunch periods.

www.sjhs.org.uk/canteen

## Your wellbeing...

Our number one priority when pupils come to St Joseph's is to ensure that they are safe and happy, by doing this we know that you will enjoy your time at school, be comfortable in your surroundings and be able to focus on being the best you can be. Two 'golden rules' that are easy to remember are always to be a nice person and try your best. We place a huge significance on kindness, respect, compassion, manners, and personal discipline and expect these qualities to be seen and heard every day.

We also want you to take some risks in your learning by coming out of your comfort zone, express your ideas and emotions in a confident yet controlled manner, develop and maintain healthy relationships with other pupils and staff, and take on different roles and responsibilities within your year group or across the whole school.

Some really important areas of your wellbeing that we will support you with and focus on are, physical health and development, mental health, and emotional and social well-being. We will guide you in understanding how these different areas of health and well-being are connected and appreciate how important good health and well-being are in your personal development, learning and being a happy person.

"When I was in Year 6 I was worried about being bullied"
"BUT, now that I am actually in high school I realise it is a really good place. I also found out that the teachers are there not just to teach, but if you have a personal problem or an argument within your friends, you can talk about it with them. They will comfort you and help to fix things"

Joshua Lake, 7P

"I was worried
I wouldn't have
any friends"
"I didn't need to worry,
I made a great friendships within
the year and I even get to sit
with some on the bus"
Tate Edwards, 70

www.sjhs.org.uk/healthandwellbeing

## Asking for help

Sometimes things can go wrong at a new school; maybe something little like not finding your way, or maybe a bigger issue like getting into trouble or not managing the work. Don't let things get worse before you discuss it with somebody you trust.

Remember our school motto 'Serving God through Learning Together' – we are a community and looking after one another is very important.

Everyone has worries and there is always someone to help...

**Friends** can help in lots of ways. They can show you the way around and explain about dinners, timetables and other new routines.

**Teachers** can help you with your work if you explain that you don't understand something. They will also be helpful if you forget something or get lost but they can only help if you tell them what is wrong.

**Home** will want to help you and it is important that you tell the grown-ups who look after you about any problems you are having AS SOON AS THEY HAPPEN.

"When I was starting
St Joseph's I felt really nervous about getting lost because it's such a big school and I came from a very little one"

Jack Maynard, 7S
"There is nothing to be scared of at St
Joseph's because if you get lost just ask
a teacher or a pupil and they will help
you. All the teachers are very nice!"

"I was worried about tests and exams"

Marcell Ruszi, 7E
"After doing a few tests for pretty
much every subject, I realised that it
wasn't gonna be too bad for now,
teachers are they to help."

## Looking forward

There are many exciting opportunities to look forward to at St Joseph's. You will meet many new teachers, study new subjects, make new friends and be able to make a positive contribution to our fantastic school.

#### **Clubs and Extra Curricular Groups**

Would you like to join any of the clubs at St Joseph's? Or perhaps you can think of a club you might like to start up. We have a wide variety of clubs and interests for you to try. These will give you the opportunity to show us your experience, skills, enthusiasm and dedication.





You will also be able to join various sports teams including:

Football Athletics Gymnastics Baseball Basketball Hockey Netball

You can also join:

Diversity Ministry Teaching 4 Learning Ministry Wellbeing Ministry Community Ministry The Orchestra School Council Cyngor Cymreig Hárry Potter Club Junior Choir ECO Group Transition Team Percussion Group The Science Club Reading Buddies Form Reps Wind Baind Cafod Café Art Club Newport Live Activities Charities Spelling Buddies School Productions ICT Club ... and lots more!

## Managing your Mobile phone behaviour: rules:

Give an example of how you could apply these rules:

Follow all instructions first time
Arrive on time and stay on task
throughout the lesson
Always bring the correct equipment to
the lessons
Keep hands, feet, objects and harmful
words to yourself
Listen to either the teacher or the
person(s) asked to speak

Please follow these instructions				
1	Phones must be switched off and in bags during lessons and inside the school building.			
2	A student who uses their phone without permission will have their phone confiscated.			
3	In the first instance, the phone will be returned to the student at the end of the day.			
4	You will be notified of this through the School Gateway App. This notification on the School Gateway App will read 'Phone Confiscation – inappropriate use of technology'.			
5	If the same student violates the new rule again, parents / carers will then have to collect the phone from school. You will be notified of this through the School Gateway App. This notification on the School Gateway App will read 'Phone Confiscation – persistent inappropriate use of technology'.			
6	The only time a phone will be allowed out in a classroom is if the teacher has specifically given a student permission to take a picture of work.			
7	Students may use their phone at break time and lunch time outside of the school building, in the canteen, Sixth Form study area and Sixth Form common room.			


## Super Values and Behaviour Management

Super Va	alues			
1	Self-control: Tolerance, Patience and Empathy			
2	Unity: Compassion, Service and Kindness			
3	Perseverance: Show Commitment, Have Hope and Strive for Excellence			
4	Enthusiasm: Passionate, Creative and Driven			
5	Respect: Justice, Honesty and Tolerance			
Five Rul	Five Rules			
1	Follow all instructions first time			
2	Arrive on time and stay on task throughout the lesson			
3	Always bring the correct equipment to the lesson			
4	Keep hands, feet, objects and harmful words to yourself			
5	Listen to either the teacher or the person(s) asked to speak			
Positive	Positive Recognition			
1	Students receive positive recognition for following rules			
2	Motivates students to choose appropriate behaviour and create a positive atmosphere			
3	Improves students self esteem			
4	Establishes positive relationships			
Consequ	uences			
1	Consequences are always a choice			
2	When disruptive behaviour occurs we must be prepared to deal with it calmly and quickly			
3	Consequences do not have to be severe to be effective			
4	Sanctions are progressive, starting with a warning			
5	Consequences then become gradually more substantial			
6	We will keep a record of consequences			



## Catholic Pupil Profile

Pupils are growing to be		
Compassionate and Loving	Compassionate towards others, near and far, especially the less fortunate; and loving by their just actions and forgiving words.	
Faith-filled and Hopeful	Faith-filled in their beliefs and hopeful for the future.	
Eloquent and Truthful	<b>Eloquent</b> and <b>truthful</b> in what they say of themselves, the relations between people, and the world.	
Learned and Wise	<b>Learned</b> , finding God in all things; and <b>wise</b> in the ways they use their learning for the common good.	
Curious and Active	Curious about everything; and active in their engagement with the world, changing what they can for the better.	
Intentional and Prophetic	Intentional in the way they live and use the resources of the earth, guided by conscience; and prophetic in the example they set to others.	
Grateful and Generous	Grateful for their own gifts, for the gift of other people, and for the blessings of each day; and generous with their gifts, becoming men and women for others.	
Attnetive and Discerning	Attentive to their experience and to their vocation; and discerning about the choices they make and the effects of those choices.	



"What can we say the kingdom of God is like? It is like a mustard seed which, at the time of its sowing in the soil, is the smallest of all the seeds on earth; yet once it is sown, it grows into the biggest shrub of them all and puts out big branches so that the birds of the air can shelter in its shade."

Gospel of Mark 4:30-32

#### School books

## Take pride in your books

When you start school you will be provided with an exercise book. When the book is full, your teacher will replace it free of charge. If you lose your book, you will be expected to replace it AND copy up all the work too.

Exercise books are very important pieces of equipment. All you need to write on the front cover is:

Your name

Your form

The name of the subject

The name of the subject teacher

YOU SHOULD NOT WRITE ANYTHING ELSE ON THE INSIDE OR THE OUTSIDE COVERS OF THE BOOK.

Titles will need to be underlined by using a ruler.

Pupils need to write in black ink, so make sure you have plenty of black pens.

Your books are a reflection of who you are and how seriously you invest time and effort into your learning.

Make sure you give your books a bit of love and attention!


### and in your work!

As well as your parents/carers, there will be a variety of people who will be looking at your books to support your learning and celebrate the progress you make.

Classroom teachers will mark books regularly and check the information you write down every lesson. Your Form Tutors and Head of Year will do occasional 'book looks' and senior staff will take a selection of pupils' work at different times of the year to monitor department work.







### **Uniform**

It is important that you wear the right clothes when you start your new school. It will seem very different from the school that you go to now.

The first thing to think about is the uniform that you will wear and you can get these ready before you start school.

You will receive a uniform brochure with more details before the end of your last term in Year 6, but if you would like more details straight away then please see our website (click below).

#### www.sjhs.org.uk/uniform

Uniform can be expensive, so it is very important that you do not buy incorrect items - please pay very close attention as to what you can and cannot wear to school.



#### Please remember...

Whenever you are wearing the school uniform you are ambassadors of the school. It is essential that you look, behave and speak to the highest standards.

DO NOT WASTE MONEY ON BUYING TRAINERS OR LEISURE SHOES. OUR EXPECTATION IS FOR EVERY PUPIL TO WEAR TRADITIONAL BLACK SHOES.

#### **Uniform Suppliers**

Macey Sports
Caerleon Road
Newport
NP19 7FX
Telephone 01633 259334
Email maceysports@btconnect.com
www.maceysports.co.uk

Beam Sports and Schoolwear Cambrian Road Newport Telephone 01633 222261 Email beam26@btconnect.com www.beamnewport.co.uk



#### A letter to Year 6 from Finn Burke, 7H

In the lead up to high school I didn't know what to expect. Our transition days were fun. We got to see form rooms, classrooms and also meet new people through team and sport based activities. We also met teachers who explained the school mission, opportunities available to pupils, after school clubs and trips. A also met new friends who would be part of my form in September. Completing the transition days made me feel much more sociable and confident about moving up to St Joseph's.

The first day of high school was a mix of excitement and anticipation. There was a lot to take in. It was the first time I had met my wider year group. There were lots more people which was a big difference from my old primary school and Year 6. The teachers were welcoming and our transition ambassadors were very helpful in showing us around the school to our form rooms and classes for the day. I had a really positive experience. After the first two to three weeks I started to really feel part of the school and settled in. I made lots of new friends, got involved with the school football and rugby teams and school trips. Nearing the end of my first year in St Joseph's, I feel really good. Looking back on my transition to high school, it now doesn't feel like such a big step as it did when I was moving up. I have really enjoyed my first year in high school and am looking forward to Year 8.

## What equipment will you need?

There will be lots of changes during your day, especially with lessons and the equipment you will need.

- You will have to move around to different rooms for all your lessons.
- You will have a two week timetable
- You will have several teachers and you will need different items for the various subjects.
- You will need to keep equipment in your bag not your teaching room

At first it may seem a lot to remember but you will soon get used to it and it will become part of your daily routine.

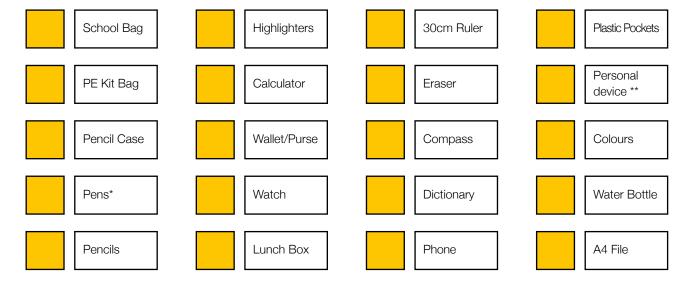
There are lots of things that you might need when you start school and it is a good idea to practise packing your bag before the beginning of term.

Tick these boxes as you collect your equipment for September - we have left you some spaces in case you think of anything else.

Please do not bring correction fluid to school.

\* It is preferable that you use writing pens with black ink

\*\*The next phase of our digital journey is to embark
on Bring Your Own Device, which we look forward to
embracing in the future with your child. This includes
laptops, Chromebooks or personal devices.



## Subject equipment lists...

When you have your timetable you will need to plan what equipment you need to bring to school each day.

#### Religious Education



Your exercise book, a pen, pencil, ruler, eraser and coloured pencils.

## English



Your exercise book, a pen, pencil, ruler and an eraser. Also your vocabulary book and private reading book.

### Maths



Your exercise book, a pen, pencil, ruler, eraser and a scientific calculator.

#### Science



Your exercise book, a pen, pencil and ruler.

#### Art



Your sketchbook (which will be provided at your first Art lesson), some pencils, an eraser and a ruler will be helpful, but not vital.

## Geography & History



Your exercise book, a pen, a pencil, a ruler, an eraser and some coloured pencils.

#### Welsh



Your exercise book, a black pen (and a spare one!), a ruler, a pencil and an eraser.

It must seem an awful lot to remember, but do not worry, everyone feels a little confused at first and all other children manage to get it right. If they can do it so can you!

## Modern Languages



Your exercise book, pens, pencils, a ruler, an eraser and possibly coloured pencils. When worksheets are used for homework, these must be brought to the next

## Technolog



Pens, pencils, an eraser, pencil sharpener, 30cm ruler, coloured pencils. You will need to bring in a tea towel when working with food and you may even wear your own apron. You will be told when you need to bring in ingredients for food technology.

#### Music



If you play an instrument such as the flute, violin or trumpet, you will need to bring it to school every week for your instrumental lessons and for orchestra.

You will also need a pen, pencil, an eraser and maybe some colours for certain lessons.

#### Drama



Your exercise book and a pen.

## Physical Education



#### **Boys**

Black Shorts (2 pairs) St Joseph's PE t-shirt or white polo shirt St Joseph's games jersey **Trainers** 

Sky blue knee high socks Football/rugby boots

Navy blue St Joseph's skort School white PE t-shirt or white polo shirt **Trainers** White knee high socks St Joseph's or plain navy leggings

St Joseph's navy hoodie

#### Compulsory Items:

Gum shields and shin pads for girls and boys

## Digital @ SJHS

Digital Technology at St Joseph's RC High School...

"Full participation in modern society and the workplace already demands increasingly high levels of digital competence and that process can only continue into a future that we cannot imagine".



Today, we live in a digital world and it is this digital world that has been a revolutionary force over the last 10-20 years. It is a force that will change the way we will be delivering education over the next 7-10 years. Yes, we will still have to be able to read, write and add up. These are all very important skills. However, another layer has been added to learning because of the amazing technology we are surrounded by and the introduction of the new curriculum.

#### **New Curriculum**

As part of the new curriculum in Wales, the Digital Competence Framework has been created. Digital competence is the set of skills, knowledge and attitudes that enable the confident, creative and critical use of technologies and systems. It is essential for learners if they are to be informed, capable and have the potential to be successful in today's society. Digital competence should not be confused with information and communication technology (ICT). Digital competence is one of three

cross-curricular responsibilities, alongside literacy and numeracy; it focuses on developing digital skills which can be applied to a wide range of subjects and scenarios that are transferable to the world of work.

Students play an important role in shaping the way teachers and learners use technology effectively in the classroom. A team of student Digital Leaders are helping us to develop school policies on device usage, creating screencasts and books as App tutorials, and presenting to other educators who visit us to view our learning with technology. They are also involved in communicating to parents and carers at special E-safety evenings.

As a school we are embracing all aspects of the new curriculum and Digital Competence Framework. We are a multi device school and currently use PCs, laptops, Chromebooks and iMac's as part of our teaching and learning.

If you would like to find out more about our digital learning vision please visit the Interactive page on the school's website - www.sjhs.org.uk



## SJHS is a Cyberfirst School

Our school is thrilled to announce our participation as a CyberFirst school, a program that offers a range of opportunities to enhance our educational offerings and contribute to the development of a robust talent pipeline in the field of cybersecurity. In today's digital era, where cyber threats and data breaches have become prevalent, cybersecurity is crucial, and we are dedicated to preparing our students for the challenges of the digital age.

Being a CyberFirst school provides us with specialist support and training from cybersecurity professionals, allowing us to design and implement robust cybersecurity curricula that prepare our students with up-to-date knowledge and practical skills. We also have access to industry professionals who offer firsthand insights into the latest trends, technologies, and real-world challenges, facilitating networking, mentorship, and valuable connections.

Our CyberFirst school status grants us access to cuttingedge technologies, software, and tools, as well as curated educational materials and online platforms that enhance digital and cyber education. By leveraging these resources, we offer an immersive and dynamic learning experience that fosters creativity, problem-solving, and critical thinking skills.

We play a vital role in developing the talent pipeline needed to address the growing need for robust protection against cyber threats. Our students are equipped with the necessary cybersecurity knowledge and skills to safeguard sensitive information, protect individuals, organisations, and even national security. By fostering a culture of awareness and resilience, we build a generation of cybersecurity professionals who are well-prepared to combat emerging challenges and stay ahead of cybercriminals.

Our goal is to prepare our students for the future by equipping them with the knowledge and skills necessary to navigate the ever-evolving digital landscape. Through the CyberFirst program, we provide a solid foundation in cybersecurity principles and practical experiences that prepare our students for a successful career in cybersecurity.

We strive to nurture our students' unique talents and interests in the field of cybersecurity. Our dedicated faculty and industry professionals guide and mentor our students, helping them explore various facets of cybersecurity and discover their passion within the discipline. We also emphasise ethical practices and responsible digital citizenship, instilling values of integrity, respect, and accountability in our students.

By being part of our CyberFirst school, your child will have access to a supportive and inspiring learning environment that nurtures their potential and encourages their interest in cybersecurity. We are committed to providing them with the necessary tools and opportunities to excel, preparing them for a future where technology and cybersecurity play a crucial role. Thank you for entrusting us with your child's education and future and let us embark on this exciting journey of cybersecurity exploration and empowerment together.

#### School work

#### How to set out your work

#### The presentation of your work is very important.

#### Why?

- Good presentation makes a good impression on the reader who will want to read what is written.
- Good presentation shows that you have taken care over your work and you have pride in your work

#### Some advice on presentation of your work:

- Always use a black pen when writing in your exercise book.
- Always include the headings <u>Classwork</u> or <u>Homework</u> and the date and UNDERLINE them with a ruler. (In some subjects like French, Spanish and Welsh, you might be asked to write the headings in the language you are learning).
- Always include a <u>Title</u> for the piece of work set and UNDERLINE it with a ruler.

- Always make sure that what you have written makes sense by including the correct punctuation and grammar.
- Always remember that you are an important individual and that your written work should reflect the best of you.
- Using correct grammar and punctuation is very important.
- Make a special effort to learn how to paragraph and punctuate your work correctly.
- Check that you can use full stops, commas, question marks, exclamation marks and apostrophes confidently.
- Ask your teachers for help.
- Literacy is a very important part of our curriculum and every teacher will be keen to help. Literacy is not just taught in the English Department it is a whole school topic.
- When teachers return marked work, read comments carefully. You will receive next step advice and guidance.

Write in complete sentences.

The first word of a sentence always begins with a capital letter and a sentence ends with a full stop.



I like St Joseph's High School



My favourite subject is English

Use capital letters correctly.


For example, the name of any person or place always begins with a capital letter.



I went on holiday to France



My name is anthony



At the beginning of Year 7 you will be given a Student Planner. It is a very important booklet and MUST be brought to school every day.

Your planner will have 'Traffic Light' cards in it so that you can show teachers how happy and confident you are with the tasks or topics.

#### Red

I need help please! I'm not sure about this task and would like some of the information repeated. Can you spend a little more time with me please?

#### **Amber**

I think I'm okay, I am going to have a try but I might need a learning partner or ask my teacher after attempting the task.

#### Green

I'm great! I understand - no help needed; I am able to work independently.

#### Homework

#### Homework is NOT optional and is given in most subjects each week...

#### What might you be asked to do for homework?

- Complete any class work which was unfinished in the lesson
- Learn work to prepare for a test
- Research work might be set, using the Library in school or the library in town. Research work means that your teacher will ask you to find out certain information about a certain topic and present your findings in an attractive way.
- Extension tasks for added challenge.

#### Here is some advice about homework:

- You need to plan your homework:
- \* Write down your homework during the lesson and be sure of when the work has to be handed in
- \* Check with your teacher that you know exactly what you have to do.
- \* Make sure that you give enough time for each subject by deciding when the first deadlines have to be met and whether to do the easiest work first or to make a start on the difficult homework.
- Try to avoid the following whilst doing your homework:
- \* Eating meals
- \* Having the television on
- \* Sitting in a noisy room
- \* Being distracted by mobiles and social networking

- Ask your parents/carers to look at your homework when you have finished and ask them to sign your book if they are happy with the work.
- Check your timetable for the next day and pack your bag before going to bed.
- If you have been ill then naturally teachers will understand, but out of politeness, it would be a good idea to bring a note from your parents/carers to explain this. The teachers will then arrange for you to do the work you have missed.
- If you claim to have forgotten your book, most teachers will accept this excuse once. If it happens again, perhaps there is a more serious problem and your Head of Year may be contacted.
- If you do not complete your homework and do not have a good excuse you will find yourself given a sanction.

Homework is another chance to make sure you understood what occurred during lessons. Homework allows you to re-think and review.

## Information for parents

#### Assessment / Recording / Reporting

Parent/Carers will receive three progress reports each academic year. When they receive these reports they are most welcome to contact the school to discuss it further with the relevant teacher or department.

At any time during the school year parents/carers are able to contact the Form Tutor or Head of Year if they have any queries regarding progress.

It is important that pupils frequently ask the questions:

#### How am I doing?

#### What do I need to do to improve?

Please encourage and help them to do so. Teachers are here to help your child achieve his/her very best!

In addition to these reports there will be two parents' evenings during the first year.

#### **Autumn Term**

At St Joseph's we expect to see every student represented at Parents' evening. If, for any reason, the student's parents/carers are unable to attend, grandparents or other older relatives are most welcome. They will be invited in to speak to Form Tutors and Senior Staff. The purpose of this meeting is to provide feedback on how pupils have settled into St Joseph's and to advise parents/carers on how they can help their children.

#### **Summer Term**

Parents/carers will be invited in to speak to Subject Teachers and Head of Year. At this stage parents/carers will already have received two progress reports.

"I was worried about getting lots of homework and not having time to do it!"

Jessica Humpries, 7V

"If you are struggling ask for help.
Making a plan of when to do your
homework, or simply doing it on the
day you are set it works well."

"HOMEWORK!"
Steve Sam, 7V

"I know now that everything will be fine - as long as you do your homework on time!!"

Travelling to school 2023 - 2024

## How do I get to school?

"Missing the bus was one of my biggest worries"

"The school website had my back! I was able to check when my bus came and didn't miss it.

TIP: Make friends from your bus stop, so if you do ever miss the bus, you or their parents can bring you to school BUT this dosen't happen that often, so you will be fine."

Antonia Stepien, 7S

www.sjhs.org.uk/transport

#### For most families the arrangements of getting to and from school are the most worrying and is the one issue you may have the most questions about.

St Joseph's works very closely with our current transport partners (appointed by NCC) Newport Transport, Monmouth Travel and Phil Anslow who will be issuing your bus pass and will be responsible for your journey.

NOTE: you will only be allowed to travel for free on your bus route by producing your actual plastic pass - you are only permitted to travel on the service clearly marked on your pass e.g. SJ1. Students with an SJ1 pass can travel on other services e.g. SJ2, SJ3 etc. but would be required to pay. Please inform your child that they will not be allowed free travel if they have photographs of the pass on their phones. It MUST be the actual pass.

For information on applying for a free bus pass (subject to qualifying), please contact your Local Authority, arranging bus passes is an agreement between families and your travel provider.

#### www.newportbus.co.uk www.philanslowcoaches.co.uk www.monmouthshire.gov.uk

We have highlighted some simple rules to follow to ensure your journeys are safe and hassle free. Further information and a code of practice will be included in your Student Planner when school starts in September.

Please do not lose your bus pass as it will cost you a considerable amount of money to replace!

#### Bus rules...

- Always arrive at the bus stop on time and make sure you have your bus pass/money with you.
- Do not play about near the road while waiting for the bus. Wait on the pavement, well back from the road.
- Do not go near the bus and in particular, the wheels, until it has stopped.
- Do not push or rush for the door when the bus has stopped. Never operate the bus doors (except in an emergency).
- You should listen to the driver, do as he or she says with regard to the transport arrangements.
- Do not play games or throw objects on or from the bus, as this is dangerous and could cause an accident. Do not distract the driver and only use the emergency door IN CASE OF EMERGENCY.
- Once the vehicle has commenced its journey you must stay in your seat at all times.
- You must always wear a seatbelt if one is provided.
- Do not try to get on or off the bus until it has stopped.
- Take care that your coat or bag is not caught in the door when boarding or alighting.
- Having left your vehicle you should not return to it for safety reasons.
- Do not cross the road close behind or in front of the bus. You must be able to see clearly both ways. Where possible, use a pedestrian crossing.
- Older pupils should remember your actions may influence younger children.
- Please remember that in the event of persistent misbehaviour you may be excluded from using school transport. Serious incidents of misbehaviour or vandalism will be reported to the police.
- Make sure you have all your belongings as you leave the vehicle. If you have forgotten something, you must telephone the bus company.

For further transport to school information, including dropping off rules and cycle safety please see our website.

https://www.sjhs.org.uk/transport

# Hints...

These are some words of wisdom from our current year 7:



Write a list of names of the new people you meet.




Take a tour of the school.



Say please and thank you.



Smile!







These are some words of wisdom from our current year 7:



Make sure you have the right uniform/PE kit.



PUT YOUR NAME IN YOUR COAT!



Don't be scared to ask for help and stay positive.



Be nice!



# Thank you to our Year 7 pupils for answering these questions:

How did you feel this time last year?	"I felt anxious about high school, I didn't think I was really ready for the new changes and the new environment, I felt as if it would be the hardest thing on Earth. I wasn't excited leaving the class I've been with for seven years, I just felt like it would be completely different, which is obvious but I thought that my new classmates would never feel the same as my old ones."
How did you feel in September?	"When I first saw the school I was nervous and afraid. It was a new year but in a new school, I was just anxious about what is going to happen and what was going to change. I felt like I was in a new world, surrounded by new people. I felt alone on the first day."
	"Going up to high school in September I felt really excited as I knew I would meet new friends and teachers. The teachers are really nice and I met new friends within the first week of school."
What is your favourite thing about St Joseph's?	"I like that there are multiple classes and you have more things to do and understand, I also like that your able to meet many, many new people because unlike primary there are about 200 new pupils in your year, something which gives you many opportunities to go meet new people and make new friends in other forms/classes."  "My favorite thing about high school is that we have different teachers for
	different subjects."
Have you felt supported?	"The teachers are really supportive and they care for the students really well, but at the same time they try to make you as independent as possible. I have felt supported daily, sometimes simply when I got a bit lost and didnt quite know where I needed to be, teachers helped me."
What is it like catching the bus?	"It can be a bit stressful to start with because you have to remember which bus you go on, always find it before it leaves, and search each bus to find the right one BUT it's also fun because you know it'll wait there for awhile so you have time to get a chat with friends and you also get to meet new people in other year groups on the bus."
	"The bus is a great opportunity to be more independent, you get your own bus pass which lets you on the school buses or you can pay £1.25. The bus that I go on is packed everyday, so you shouldn't expect to have a row to yourself, you will probably sit by someone else."

"There were three things I was scared about when joining St Joseph's RC High School. Firstly I didn't come from a feeder primary school, so I was worried about being one of the only pupils coming from a different school to everyone else and now having many friends. I really didn't need to worry as within the first few minutes arriving at St Joe's I was making friends with so many new wonderful people. Secondly, I was really scared about being late to lessons and getting lost. But again, I was encouraged to see that your whole class sticks together moving from classroom to classroom, so if you get lost the whole class gets lost! The teachers were really understanding the first few weeks if we were late so there was never a worry about getting a 'concern'. Lastly I was really nervous about getting lots of homework, but this so far has turned out okay. (TIPS: 1. Take a picture of your timetable and double check your bag the night before; 2. Join a club after school or even at lunch so you can meet new people outside of your form). Welcome to St Joseph's, see you very soon." Sofia Wheatley, 7H.

What is the food like?	"In my opinion, it's cool! There's multiple options to pick from everyday but the only downfall is that you normally have to wait in a very long line and it takes forever to get to your food. Lunch time in high school is only 40 minutes so you really don't have that much time but other than that the food they make is delicious and there's many options to choose from and the desert is impeccable!"
How many lessons do you have?	"You have five lessons a day each lasting one hour. Your lessons can be double lessons or just normal single lessons. A double lesson is a lesson on one subject but twice as long which count as two lessons. So for example, you could have double Maths, double English and then a single RE lesson".
Is the uniform strict?	"Uniform has to be tidy. Compulsory items are a navy SJHS blazer, black shoes (no trainers), grey trousers or skirt, navy or gray tights/socks, with a light blue button up shirt. Don't forget your tie!"
What about your stuff?	"Make sure your bag isn't too big but make sure that everything fits in it. Handbags aren't big enough because you can't fit a lot in them! Don't bring too much into school because you have to carry it around the school all day and it can get heavy just bring the books you need for that day. Some things to bring are a lunch box small enough to fit in your bag (if you're not eating in the canteen), a water bottle, a pencil case for all your stationary and a spare notebook. I think you will love highschool:)"
One thing you should know!!	"High school sounds scary but when you get there it's not, it's fun and you really do get to do many things that you couldn't in primary. Although there are some downfalls, they don't make high school bad. It's a place full of surprises, you never know what could come out of it, I assure you that it's better than you anticipate, it's a place full of opportunities.
	There's always someone there to help you or comfort you if nessecary and you're not alone in this journey. Everyone in your new form class will be getting used to it as well, you'll may still have primary friends in your class, so you could see some similar faces.
	High school may be different but it is still school! It's a place to learn and socialise. They don't want you feeling uncomfortable, they want you to feel like you're part of the St Joseph family."



# The Library

The Library Resources Centre has recently been refurbished into a modern space designed to inspire pupils in a bright, vibrant and user-friendly environment. The new layout was designed by our students and the furniture chosen by them too.

We are open during break times...

Break: 11.00-11.20am

and lunch times...

Lunch: 1.20pm-1.55pm.

The Library can be used for reading (students can book out two books at a time) and for the purchase of basic stationary items like pens, pencils and rulers.

Our Librarian and Student Librarians are always on hand to assist and offer advice. If you are interested in becoming a Student Librarian please ask the Librarian.

Please behave sensibly when accessing the Library. No food and drink is permitted in the Library and mobile phones should not be used. Pupils are asked to place their bags in the storage units as you enter the room.

The fantastic SJHS book group is hugely popular - anyone is welcome. If you wish to join please ask your English Teacher or the School Librarian for further details.



# English

### **English is:**

A subject which encourages you to improve your literacy skills of Reading, Writing and Oracy through exciting and interesting activities!

### What will you do in your English lessons?

By the end of Year 7 you will have completed a wide range of activities to improve your Reading, Writing and Oracy skills. Your learning will be based around the themes of identity, courage and respect. You will study a novel, great speeches, Shakespeare, poetry and non-fiction texts.

### What about when you first start?

Your first few weeks in English will help you to build on the skills you have already gained in primary school with a focus on grammar and literacy skills. This will give us a great opportunity to enable you to reach your full potential in the subject.

### What else can you get involved in?

Mr Watts, runs book group for every year group, where you can choose to go up to the library at lunchtimes and discuss the books you are reading, as well as enjoying chocolate biscuits and drinks! The groups take part in recognised book award programmes, including Carnegie, Blue Peter and Kate Greenaway.

Mrs Thomas runs a successful debate society which last year won the Newport District Rotary finals.

### What do we expect of you?

- That you follow all of the school's behaviour rules.
- That you attempt every task set and try your best when completing it.
- That you join in during lessons, particularly during pair, group and whole class discussions.
- That you complete all homework set by the deadline and to the highest standard possible

### How will you be assessed?

Each term you will complete Reading, Writing and Speaking and Listening assessments. Your teacher will spend a lot of time in class preparing you for your assessments. This assessment will show what progress has been made. As well as assessments, your teacher will regularly mark your exercise books and provide you with targets to improve your work. Your assessments and exercise books will be marked according to the school marking policy, which will be shown and explained to you when you arrive at St Joseph's, along with the school presentation rules.

### What else can you expect?

- You may be involved in school trips to the theatre or research trips.
- Your English teacher will regularly book Chromebooks for you to use during English lessons.
- The opportunity to enter a variety of out-of-school and in-school competitions with lots of exciting prizes for the winners!

Your English teachers are looking forward to meeting you in September and helping you to reach your potential throughout the year!

Keep up with news, revision and interesting updates on the English Twitter and Instagram accounts, or use the school accounts for checking all subject details:

### @sjhsnewport OR @MrsJonesSJHS



# **Mathematics**

The work in your Mathematics lessons should be a natural follow-on from your work in primary school, where you have been following the bridging units.

- You will study topics from:
  - Number and Algebra
  - \* Shape and Space
  - Data Handling
  - \* Functional Skills and Investigative Maths
- By the end of the year we would hope that your mental arithmetic skills will be further developed, and that your confidence with maths has increased.
- It will be a big help if you know your tables, but some time will be given over to their practice.
- You will be 'set' into a certain group for maths based on your ability, and information from your primary school. You will be assessed regularly and you can move up a set if you work hard and make the necessary improvement.

- Homework will be set at least once a week and will help you practice skills you have been taught and identify if you have any difficulties. You must remember to complete your homework on time.
- To help you reflect on new work as you go along, there will be regular assessments as well as an end of year exam.
- We want you to get involved in your lessons as much as you can and to enjoy learning maths. As in your current school we make a lot of use of mini whiteboards so that you can show us what you know.
- You will need a pen, pencil, ruler, eraser and calculator for all lessons.
- You will have your own unique password and login to access Google Classroom to complete homework, revise and play mathematics games.

Keep up with news, revision and interesting updates on the Maths Twitter account, or use the school account for checking all subject details..

@SJHSMaths OR @sjhsnewport



# Science

The main aim of the RE Department is to develop the Catholic faith experience of the students so that they may

The RE Department aims to do this in a number of ways:

By what the students learn and experience in RE lessons

know the love of Jesus Christ more fully in their lives.

- Through prayer and through the liturgy, especially the Mass.
- Through participating in retreat work.
- Students will have the opportunity to play major roles in masses and assemblies by offering prayers, singing or being servers.
- By thinking of others and assisting the outstanding work undertaken to support a number of charities.

By the end of Year 7 students will have completed the first stage of the ICONs programme and will have studied topics about:

- Belonging
- Jesus the Saviour
- Who am I?

You will be expected to do homework each week and to study hard for assessment tasks and tests. There will be three major assessment tasks and one test at the end of the year.

Every month each teacher in RE nominates a "Student of the Month". The student nominated receives a reward certificate in their books and a card will be sent home notifying parents.

Keep up with news, revision and interesting updates on the RE Twitter account, or use the school account for checking all subject details...

**@SJHSRE OR @sjhsnewport** 

In science you will learn about a series of scientific ideas through a practically based course. The modules will provide you with the answers to many questions about how the world works.

After an introductory module about how to be safe in a science laboratory, you will learn about:

- Cells the building blocks of life. How cells work together to form tissues and organs.
- States of matter matter can be either solids, liquids or gases.
- Forces the different types of forces and what they do. How are they useful and what problems do they cause.
- Human reproduction male and female anatomy, how a baby is farmed and develops.
- **pH** acids and alkalis. How strong they are, how we measure the strength. Use of acids and alkalis.
- **Space** the arrangement of the planets in our solar system. Stars, meteors and asteroids, what are they and what do they do?

Each module will where appropriate contain experimental investigations, where you will learn how to plan methods and record results to answer a problem. Your progress will be monitored regularly, so that you can watch your levels progress. At the end of each topic there will be end of topics tests.

There will be opportunities for students to produce work electronically on google classroom.

Keep up with news, revision and interesting updates on the Science Twitter account, or use the school account for checking subject details...

@sjhsscience OR sjhsnewport

# Art & Design

### What materials will you use?

- You will use a wide variety of materials ranging from colouring pencils, soft pastels, oil pastels, watercolour paint, acrylic paint, charcoal, clay, ICT etc.
- Your sketchbook (which will be provided at your first Art lesson), pencil, eraser, sharpener and ruler.

### What will you learn?

- You will learn how to use the various materials provided correctly
- You will learn various processes
- You will draw from observation and also from your imagination
- You will also learn about the work of artists especially Welsh artists.

### How will you be assessed?

- You will be assessed by being given a grade, effort and personal comment
- Your assessment will be based on the National Curriculum for Art and Design (Understanding, Investigating and Making)
- You will take part in peer and self assessment
- At the end of the year, you will be given a National Curriculum Level ranging from 3-5. You will also be given a detailed report outlining your achievements and areas for improvement.

### **Other Information**

- You will be taught by one of the three Art teachers -Miss Morris, Mrs Stevens and Mrs Neale
- Your work could be displayed in the classroom or corridor display boards
- You will be invited to take part in external and internal competitions.

Keep up with news, revision and interesting updates on the Art Twitter account, or use the school account for checking all subject details...

### @sjhsnewport

# Computer Science

We are embarking on a new learning experience exploring Computer Science and ICT to help us develop new and existing digital skills. This will help pupils expand their digital competency skills which can be applied to a wide range of subjects and scenarios.

We want our pupils to become efficient and effective with digital technologies by becoming resilient and being innovative with their use of Computer Science and ICT. They will understand the importance and the role of Computer Science and ICT in a modern society through challenge based learning.

### What will you learn in Computer Science?

- Computational thinking
- Programming- Small Basic, Python, JavaScript, HTML and C
- Data representation
- Networking
- Cyber security

We are aiming to equip all pupils with the ability to code in a variety of languages and develop programming solutions to problems. We explore the use of Computer Science in a modern society and develop problem solving, critical thinking, project management and communication skills.

### What will you learn in ICT?

- Spread sheets and Databases
- E-Safety and citizenship
- Multimedia product design and creation
- Searching and selecting information
- Computer hardware and software

We aim to ensure that all pupils will leave St Joseph's as proficient users of ICT, able to gather information, manipulate it and present in a variety of ways. Students learn how to make judgements based on the target audience and purpose of end products and will learn to use ICT as a tool to enable them to solve problems in all aspects of their school life.

# Cymraeg

### Before starting at St Joseph's, you should be able to:

 Confidently introduce yourself, know numbers, days and dates in Welsh.

### By the end of Year 7 you will be able to:

- Build upon previous knowledge learnt from primary school.
- Describe your primary school and the new school, your uniform and the school timetable, talk about the subjects you like and do not like and say why as well as persuading new pupils to join St Joseph's High School in Welsh.
- Discuss and describe yourself, family members, pets and friends.
- Talk about hobbies, healthy lifestyles and describe a recent sporting event in Welsh.

### By the end of Year 7 you will also:

- Have practised the skills of oracy, reading and writing in Welsh. You will be able to take part in group conversations based on the topics you have learned
- Homework will be set every week and at first you will be given mostly learning homework and you may be tested on these words
- You will be given longer tests from time to time. These will be based on the work you have done in class
- During the summer term you will have an exam which will cover the whole year's work.

Keep up with news, revision and interesting updates on the Welsh Twitter account, or use the school account for checking all subject details...

@SJHSCymraeg and @SJHSMrJames OR @sjhsnewport

# Drama

Drama is a way of making sense of the world by developing social and emotional intelligence. We do this by exploring a variety of topics and styles of acting.

In Drama lessons we develop many skills;

- · Thinking and creative skills
- Ways to express yourself
- Confidence
- Communication Skills
- Working with others
- Imagination
- Self control

You will learn how to use the Drama strategies, these help make your performances look more professional. You will learn:

- Role-play
- Improvisation
- Hot-seating
- Thought tracking
- Mime
- Cross-cutting
- Gesture
- Freeze Frames
- Still Image

REMEMBER Drama is not about being a brilliant actor. Everyone can do well so just be prepared to try your best. Your drama lessons will be fun!

### Other opportunities

Drama Clubs, School Productions and Theatre Trips.

Keep up with news, revision and interesting updates on the Drama Twitter account, or use the school account for checking all subject details...

@sjhsdramadept OR @sjhsnewport





# Geography

Geography is everywhere – without it you are lost. It helps you to understand the complex and dynamic world in which you live. In Geography we aim to help students to develop an understanding of their global responsibility and interdependence as well as encourage them to develop their own opinions and attitudes.

### What will pupils learn?

In Year 7 we study two topics through the study of two countries: Bangladesh and Wales:

### Location, Location, Location

By the end of this topic pupils will have learned how to use various map skills to describe where areas are found. They will have investigated what settlements are, why settlements develop in certain locations as well as studying associated problems, benefits and solutions to city life.

### Rivers and Flooding

By the end of this topic pupils will have learned how the water cycle operates. They will also have learned how specific processes result in distinctive landforms along the river's course. They will have investigated contributing factors of flooding as well as effects and responses of flooding.

Geography teaches valuable skills, so by the end of Year 7 pupils will be able to:

- Understand and apply all the basic map skills (4 & 6 figure grid references, use direction/scale)
- Draw cross-sections of land (cutting a piece of land through the middle)
- Draw all kinds of graphs
- · Carry out field work
- · Carry out independent research

### How will pupils be assessed?

- In Year 7 pupils will be given one half hour homework per week.
- At the end of each unit pupils will receive a test, which will be assessed against National Curriculum level descriptors.

### **Field Trips**

Each Year 7 visit Cadbury's World. As well as sampling chocolate and learning how chocolate is made, pupils discover why Cadbury's selected this site as their industrial location.

# History

In Year 7 pupils will be taught history in two lessons over a fortnight which will be delivered by one teacher.

### What will we learn in History?

How did Britain change after the Norman Conquest?

By the end of the autumn term you will have learned about:

- What is history? You will learn all about the skills of history.
- The Norman invasion.
- The Norman conquest of England and Wales.

### Why was the Church so important?

By the end of the spring term you will have learned about:

- Why the Church was so important in the Middle Ages?
- King John.
- The causes and results of the Black Death.

### Life in a medieval village in Wales

By the end of the summer term you will have learned about:

- The lives of the rich and poor in the medieval period.
- Crime and punishment in medieval villages.
- Cosmeston village.

## History teaches valuable skills, so by the end of Year 7 you will be able to:

- Use historical evidence.
- Know the difference between cause and consequence.
- Know the difference between fact and opinion.
- · Carry out independent research.
- Work in a team to complete tasks.

### How will you be assessed?

At the end of each unit you will sit an assessment in which you will be given a National Curriculum level. You will also sit an examination at the end of the year that will cover topics from across the year.

Keep up to date with all the latest news, revision and updates on the history Twitter account, or use the school account for checking all subject details.

@HistorySJHS or @sjhsnewport

## Skills

### Why Skills?

Skills allows our learners to develop essential and employability skills based on contemporary issues. Learners will have the opportunity and freedom to explore and to develop skills. Each student's skill set can then be transferred to all subjects and situations. Each Skills challenge will be based on a 1 hour lesson per fortnight.

"The new Welsh Baccalaureate model recognises the key roles which these skills have to play, particularly from an employment perspective, but there is a strong argument that they should be introduced at the beginning of a child's education and developed throughout their time in school, rather than appearing when a young person is in Year 10. The Review proposes that wider skills should be addressed from the start of schooling in ways that recognise how children learn and develop."

Successful Futures, Donaldson 2015 (p43)

### **Essential and Employability Skills**

The new WBQ qualification is skills focussed. Every aspect of the qualification encourages learners to consolidate and to develop new and existing abilities. These are central to the SJHS Skills. Each challenge will have a literacy, numeracy and digital competency skills focus linking to the LNF and Digital Competence Framework (DCF).

### **Thinking Skills Methodology**

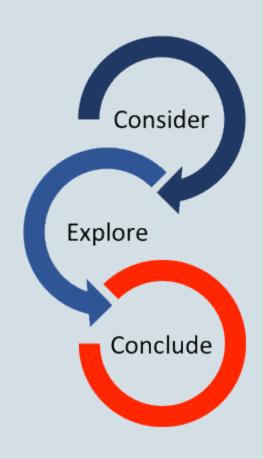
Skills challenges are designed to focus on allowing learners to develop independent thinking skills through practice. Capabilities may have been initially addressed or developed in subject lessons. Therefore, learners are encouraged to 'transfer' skills to new situations. The 'Plan - Do - Review' model is central to the learning activities that take place throughout the Skills challenges. The challenges in KS3 will allow learners to practise and develop the skills involved in the actual KS4 WBQ National in order to be 'challenge ready' when assessed in KS4, and to support skills application in all subjects.

### Skills @ SJHS

SJHS Skills is a project based approach followed by each year group in KS3 that will focus on:

- Developing skills; wider skills, literacy, numeracy and digital competency
- Exploring independent work and collaboration
- Embracing student leadership
- Challenging contemporary issues and developing our school values
- Engaging with and building partnerships with businesses, outside organisations, charities, local community etc.
- Building a year group identity and community
- Celebrating talents

Keep up with news, revision and interesting updates on the Welsh Baccalaureate Twitter account, or use the school account for checking all subject details. @sjhswbq



# Modern Languages

We are looking forward to welcoming you in the Modern Languages department. The aim of learning languages is to help you communicate throughout the world.

During Year 7 you will learn and develop French speaking, listening, reading and writing skills. For us learning a new language should be fun and interactive, lessons incorporate a variety of tasks and we make regular use of ICT along with video cameras and multi-media such as YouTube clips and iPad apps.

### By the end of the year you will be able to:

- Use French grammar and sentences successfully; present tense regular verbs, opinions and reasons and use adjectives.
- Talk about yourself, your family and your pets.
- Order a meal in a restaurant.
- Ask questions and give instructions.
- Talking about your hobbies.
- Give opinions of school subjects.

- Count to 100 in French and know the days of the week and months of the year.
- Developing writing skills to include spontaneous writing up to 100 words.

### How You Will be assessed in French?

Using self/peer assessment.

Homework is set weekly and will involve a variety of tasks such as writing and reading, research and learning new vocabulary. There are at least two mini tasks which are assessed each half term.

To find out how you are doing, check the teacher's comment sheet at the back of your exercise book and read the level descriptions in your book.

We endeavour to organise trips to France in Year 7, it is a fabulous few days and the students have always really enjoyed using their Spanish in genuine situations. More information to follow in September.

Keep up with news, revision and interesting updates on the MFL Twitter account, or use the school account for checking all subject details

@SJHSMFL or @sjhsnewport



# Music

### In Music lessons you will:

- Explore your musical creativity, imagination and expression through the new curriculum for Wales
- Build your confidence
- Develop your singing and instrumental skills
- Develop your group work skills
- Develop your communication skills
- Improve practical and listening skills
- Have fun!

# You will create and perform your music using a wide range of instruments including:

- Voice
- Keyboard/Piano
- Percussion instruments
- Use of music software packages such as GarageBand and Sibelius
- Guitar and more!!!

You will perform:

- In class
- In concerts
- In assembly

# You will learn about fun and exciting songs and pieces of music AND compose your own original music

You will learn about:

- Music from different countries, times and styles
- The 'Elements of Music' (pitch, rhythm, tempo, dynamics, etc)
- How to read music and how to write it down

### You will be assessed on:

- Your performing skills
- Your composing skills
- Your listening skills

You will identify your own strengths and areas for improvement and plan how to develop your skills.

### **Extra Opportunities**

You will be able to learn instruments here at St Joseph's too... We have a great team of peripatetic teachers that visit the school to teach:

- Piano
- String instruments (Violin and Cello)
- Woodwind Instruments (Flute, Saxophone, Clarinet, Oboe and Bassoon)
- Brass Instruments (Trumpet, Trombone, Cornet, Horn, Tuba and Euphonium)
- Drums
- Electric and Acoustic Guitar
- Bass Guitar and Double Bass
- Singing
- DJ'ing

If you are interested in learning an instrument come to the special meeting with the Head of Music in the first week of term to find out all you need to know.

If you currently learn an instrument and would like to carry on learning it here at St Joseph's come to the meeting too. You will also be able to join our fabulous extra-curricular groups...

- Orchestra
- Choir
- Jazz Band
- Wind Band
- Percussion Group

You can use our rehearsal rooms to form your own ensembles/groups too.

Everyone can perform in our School Concerts, Advent and Christmas Services and the Stage Musical Productions!

### Looking forward to seeing you in September!

Keep up with news, revision and interesting updates on the Music Twitter account, or use the school account for checking all subject details...

### @SJHSMusic OR @sjhsnewport

# Physical Education

### By the end of Year 7 both boys and girls will have:

- Experienced gymnastics and will have produced their own sequences of movement both on the floor and on apparatus
- Completed a course on health related fitness to help you understand more about the relationship between exercise and good health
- Learned the basic skills and rules of some of the following:

Netball, hockey, rugby, soccer, basketball, baseball and athletics and how to develop the skills taught.

### In addition, by the end of Year 7 the girls will have:

Completed a unit of work on dance

### What is expected of you in PE:

- You will be expected to participate in all lessons to the best of your ability in school kit
- Activities are changed every half-term
- There will be practical assessment every half-term in which you will be asked to perform certain tasks, for example, to perform a sequence of movement for gymnastics
- Pupils are given the opportunity to assess their own development against the National Curriculum
- Apart from the Health Related Fitness unit, you will not be expected to do homework in PE!

### Some Special Rules for PE

- Chewing gum in lessons is strictly forbidden
- Jewellery must not be worn during lessons
- Shoulder length hair must be tied up for all lessons
- If you cannot take part in PE or games, you must provide a note from parent or carer. You are still expected to bring your kit so that you can contribute in other positive ways.

Keep up with news, revision and interesting updates on the PE Twitter account, or use the school account for checking all subject details...

@StJoesRCpe OR @sjhsnewport

### Remember

What we hope to do in PE is to help you ENJOY yourselves. You will have the opportunity at St Joseph's to participate in a wide range of activities. Some of you will go on to represent your school, county or even country in a number of sports. Others of you will not want to be world beaters, but will be content to enjoy the different activities on offer which we hope you will want to continue outside school.

### **Extra Opportunities**

- St Joseph's runs an extensive extra-curricular programme during the lunch hour and after school
- At times involvement in the clubs will mean you are selected to represent the school for a team in an interschool event. Transport to and from the venue will be provided but transport home must be arranged as these will be outside of normal school hours
- After school clubs finish at 4.30pm. So alternative travel arrangements need to be organised
- All fixtures and results are displayed on our school website.



# Technology

### By the end of Year 7 you will have learned:

- What Design Technology is
- How to use a range of equipment and work with different materials
- How to solve a problem
- The importance of safety and hygiene
- How to use a range of computer software such as CAD and CAM

### By the end of Year 7 you will have completed modules in Resistant materials, Food and CAD/CAM

You will have learnt how to:

- Measure, mark and cut accurately
- Draw and present written work to a high standard
- Use a range of hand held tools and power driven machinery
- Prepare a range of healthy food products
- Use ICT facilities to produce a range of products

- · Test things and say what you have found
- Review, evaluate and make changes in order to improve results
- Your work will be assessed so it is important that you do your best at all times.
- At the end of a module, all the work is given a final grade.
- Various homework activities will be set and the work will be given a grade.
- You will be given the opportunity to assess your own work and that of your peers.

If you are really good and produce very good work you will be awarded a worthy of praise and be provided with opportunities to extend your skills through additional workshop sessions.

### Some Special Rules for Technology

Workrooms can be dangerous places so you will be expected to be on your best behaviour and obey the safety code at all times


Keep up with news, revision and interesting updates on the Technology Twitter account, or use the school account for checking all subject details...

### @sjhsnewport





# 



# FUN ZONE

See if you can complete some of these challenges...

# What are we?

Find as many words as possible which describe St Joseph's. Draw a line through the ones you find... (there are more than 10)

С	Q	A	W	Р	В	L	N	Z	V
0	Т	E	Y	0	ı	Р	J	U	Q
M	N	R	V	F	G	W	N	D	F
M	Е	X	С	I	Т	ı	N	G	K
U	N	1	Т	E	D	S	0	В	U
N	X	Y	Т	E	ı	R	Α	V	F
T	L	Y	Р	Р	A	Н	Р	Y	Α
Т	Е	A	M	J	K	В	M	Е	М
Y	R	E	Н	Т	Е	G	0	Т	ı
S	U	С	С	E	S	S	F	U	Г
С	I	۲	0	Η	T	A	С	В	Y
L	0	T	S	T	0	D	0	Z	Y

# Quiz

# What do you already know about St Joseph's RC High School?

1	What was the occupation of St Joseph?
2	How many staff are employed at St Joseph's?
3	How many pupils do you think will be in your Year?
4	Who will be your Head of Year?
5	What are the colours in the St Joseph's school tie?
6	How many form groups will there be in Year 7?
7	How many students do you think will be in each form?
8	How many primary schools 'feed' St Joseph's RC High School?
9	Can you name two other primary schools, besides your own, which send students to St Joseph's
10	How many languages are spoken at St Joseph's?
11	What time does school start?
12	What time does school finish?
13	What is the school's website address?
14	Who is the Twitter page for 1) everyone 2) the school council and 3) the Headteacher?

# General Knowledge Quiz

Try and answer some of these cross curricular quiz questions. If you are not sure of the answer try doing a little research.

How many of Jesus' disciples can you name?
If you mixed the colour of the Welsh rugby shirts with the colour of the Scottish rugby shirts. What colour would you make?
Add the number of players on a hockey team to the number of players in a football team. What is your total number of players?
Name as many different types of building materials as you can
How many national parks can you name?
Name the UK's three longest serving monarchs.
How many plays did William Shakespeare write? Can you name one?

# Pieces of eight....!

1	Name 8 countries that speak Spanish.
2	What is the correct order of the colours in a rainbow?
3	List 8 countries that have animals/creatures on their national flag?
4	Name 8 countries that the equator goes through.
5	Can you name 8 materials that are used to build a house (but not wood, brick, or plastic).
6	Name the countries that have hosted the Olympic Games.
7	List 8 three letter words that do not have a consonant in them.
8	Name 8 fruits that grow on a tree.

# Scrabble

Your task is to change the letters into a number solution...



Total = 1 + 2 + 2 + 1 + 1 + 1 + 2 + 1 + 1 = 12



Total =



Total =



Total =

# Looking back and forward...

what to you	would in prin	you say nary sch	were the nool? Wri	e FIVE ha te them	appiest th down.	nings that	happened
what	are yo	ou looking	y forward	d to the	most at s	st Joseph	i's?


# Numeracy questions

# Some of these questions might be a bit of a challenge!

1	If there are five lessons every day, how many lessons would you go to in four weeks?
2	If you missed two days because you were ill, how many lessons would you attend in four weeks?
3	There are 60 minutes in one hour. Calculate how many minutes you spend at St Joseph's each day?
4	You attend school for five days each week. How many minutes do you spend at St Joseph's in a week?
5	If you had £10 on your dinner card and spent £2.50 on a meal, 75p on a snack and 50p on a drink, how much money would be left on your card?
6	If you had £10 on your dinner card and you spent £1.75 each day, how much would be left at the end of the school week?
7	Your school bus leaves at 3.30pm. It takes 35 minutes to get to your bus stop and you walk for another 10 minutes to get home. What time do you arrive at your house?

# The subjects I will learn

The polygon grid below contains 13 subjects you will study in your first year at St Joseph's. How many can you find?



Technology Mathematics

PE

Drama

English

MUSIC

Geography

Welsh

Science

History

RE

Spanish

IT

# A little self-refection...

You don't have to show this to anyone else... unless you want to!

1. What living creature sums up your personality?
2. If you were a colour, what would you be and why?
3. What are your three strongest personal qualities?
4. How would your family and friends describe you in three words?
5. If you could visit any place in the world, where would it be?
6. If you were to write a book, what would the opening sentence be?
7. If you could be any famous historical character, who would you be?
8. What superhero power would you most like to have?
9. What three things do you value most in a friend?

# Put it on a Post It!

You only have one post it note for each of the following, what do you write?

Post It No.1 - Things to remember you need to have a successful day.

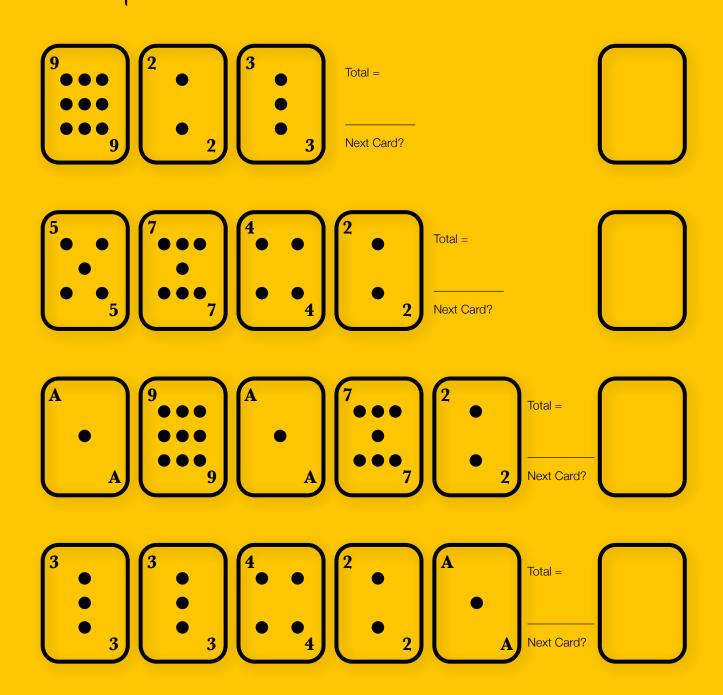
Post It No.2 - What does being a good person and trying your best look like?

Post It No.3 - A rhyme to cheer someone up or to say thanks for being kind.



# Play your cards right!

Look at the cards you have been dealt. Add up the numbers for each hand and calculate your total. Your challenge is not to go above 21. What would the next card have to be to make up 21? (Ace = 1 point)





St. Joseph's RC High School Ysgol Uwchradd Gatholig Joseff Sant

Pencarn Way
Tredegar Park
Newport
NP10 8XH
Ffordd Pencarn
Parc Tredegar
Casnewydd
NP10 8XH


Telephone: 01633 653110 Ffôn: 01633 653110 Email: sjhs@newport.gov.uk Ebost: sjhs@newport.gov.uk

www.sjhs.org.uk www.sjhs.org.uk

# www.facebook.com/stjosephsnewport twitter.com/sjhsnewport

You can also view this brochure on our website

www.sjhs.org.uk/transition



St. Joseph's RC High School Ysgol Uwchradd Gatholig Joseff Sant